



2 | 3 THE MERLO GROUP

## The Merlo Group

## N° 1 for technology and safety

The Merlo brand has always been synonymous with advanced technology in the telehandler field and our history, since 1964, is hallmarked by experience based on determination and passion. The development of complex products, from the idea to the result, from design to sales, means being able to propose orientations for the most competitive markets. The outcome of our efforts are compact, easy to handle telehandlers ensuring incomparable operating performance, comfort, efficiency and safety. At Agritechnica 2013, three important awards were received that clearly demonstrate the technological and innovative superiority of our products:

- Turbofarmer 42.7 Hybrid: Gold Medal for innovation at Agritechnica.
- Turbofarmer II: Machine of the year 2014 in the "handling and logistics" category.
- Multifarmer: Selected as a "milestone" in agriculture.

The new modular Medium Duty and Compact Turbofarmer range was named «Machine of the Year» 2015 at Sima 2015 in the handling and logistics sector.

Automated boom bending workstation

- > 1.100 employees
- Surface area of 300,000 m<sup>2</sup> of which 220,000 m<sup>2</sup> are indoors
- 90% exports
- 600 dealers all over the world
- 8% of turnover invested in R & D
- 54 robots





4 | 5 ADVANTAGES

# New high capacity families High capacity telehandlers according to Merlo

They have been updated and are even more innovative, performing and safe, in line with the evolution of the Merlo product. These models offers the following advantages:

+ Comfort

- Largest cab in its category
- → Best comfort level

+ Safety

- Cab compliant with ROPS and FOPS level II standards\*
- → M CDC Dynamic load control as optional

+ Versatility

Tilt correction and standard boom side shift

+ Efficiency

- Tier 3 Engines:
  powers of 100 HP and 126 HP
- Regenerative system (standard on P120.10 EE)



- Largest cab
  on the market: 1010 mm
- 3 models for every need
- Levelling and side shift as standard

<sup>\*</sup> EN ISO 3449/2008, protection level II (highest protection level provided by the norm and equivalent to the fall of a 227 kg object from 5.22 metres)

### High capacity family **Innovative Merlo systems** • Frame levelling + boom side shift **Technology** • Tac-Lock rapid coupling of the attachments at the top of the market **Performance** • 10 meters booms • Capacities ranging from 6 to 12 tons Comfort • Largest cab on the market 1010 mm Maximum comfort and excellent visibility Safety • M CDC Merlo dynamic load control **POWERTRAIN** (optional) Panoramic P60.10 EE and P72.10 EE Automatic attachment • Tier 3 engine Kubota 100 HP recognition (optional) • Hydrostatic transmission equipped with • Cab compliant with FOPS/ROPS two ranges gearbox Panoramic P120.10 EE • Tier 3 engine Iveco 126 HP • Regeneration system on lifting • Flow -Sharing Distributor Hydraulic • P60.10 EE and P72.10 EE: Load-Sensing pump and electronic joystick • P120.10 EE: Load-Sensing pump and electronic joystick with Flow-Sharing

distributor and regenerative system

## High specifications for high performances Even more advantages and benefits

	ENG	GINE	Н	YDRAULI	C	CHASSIS	TRANSM.	SAFETY DEVICES	JOYS COMI	
MODEL	100 HP - Tier 3	126 HP - Tier 3	Load Sensing	Flow Sharing	Regeneration system	Frame levelling + Side shift	2 Speeds	M CDC + display + automatic attachment recognition	Electro-mechanical	Electronic with accelerator
PANORAMIC										
P60.10 EE	Х		Х			X	X	opt	Х	opt
P72.10 EE	Х		Χ			X	X	opt	X	opt
P120.10 EE		X	Χ	X	Х	Х	Х	opt		Х

### **Broad product offering:**

• 3 models available

### **Comfort:**

Largest cab on the market1010 mm

### New technologies:

- "TT" versions frame levelling + side shift as standard
- M CDC Merlo for dynamic load control (opt)
- Standard **Load-Sensing** for the entire range

### Versatility and productivity:

- 2 Tier 3 engines available: 100 HP or 126 HP
- Height of 10 metres
- Capacities from 6 to 12 tonnes



# The record-breaking cab is more up-to-date than ever

## More space on board offered as standard

The Merlo cab is known for ease of access and for its inside space.

At 1010 mm, it is the widest in the category and allows maximum comfort in daily use.

The machine's architecture, the low centre of gravity and the tapered hood ensure excellent visibility in every direction. The operator can visually follow the load to its maximum height, thanks to the transparent top. The 770 mm door is fitted with a 180° opening window for better natural ventilation. The controls are placed according to accurate ergonomic studies.

All information is available clearly and precisely with the new on board panel and the new display for the M CDC.

### Standard specifications for P120.10 EE model



Dual-Shuttle reverse shuttle buttons



Armrest and Joystick with reverse shuttle



- 1010 mm wide. The cab is the largest in its category
- Driver's side access made easier with a wide door (770 mm)
- 360° visibility.
   Low hood thanks to careful engine layout
- P120.10 EE equipped with armrest and Dual-Shuttle reverse shuttle (on the

Joystick and the steering wheel)



10 | 11 MERLO CDC

# Merlo Dynamic Load Control (optional) Safety for everyone

The Merlo Group considers safety as an absolutely essential value and this is why it invented the M CDC system. The objective is to allow every operator to work in total safety by fully exploiting the potential of the telehandler and the attachment used.

With the Merlo CDC system, the High Capacity models can automatically recognise the attachment fitted and consequently calibrates its performance in relation to specific load charts.

The operator can check at any time the dynamic equilibrium of the vehicle, thanks to the led on the screen.

For manoeuvres that may give rise to a telehandler stability risk, the M CDC system will block the boom and prevent any further movements that may worsen the situation.



### **Automatic attachment recognition**



Sensor on the attachment



Sensor on the carriage





- Automatic attachment\* recognition
- Recognition and memory of the **load**\*
- ROPS and FOPS protection, no impact on comfort
- Valid for attachments built in Merlo factories and fitted with the M CDC sensor



## Merlo precision and technology Merlo Boom, reliability and innovation

Merlo produces the booms mounted on its telehandlers in-house and has developed unique technologies to make them strong yet lightweight, protect handling mechanisms against accidental blows and allow users to position the load in the most precise manner possible.

- ✓ Boom sheet metal welded on the boom's neutral bending axis
- ✓ Cartridge protected handling system inside the boom, thanks to a patented solution that is easy to access if maintenance is needed
- ✓ Tac-Lock: hydraulic attachment clamping system from the cab
- ✓ Levelling: system for correcting tilt, built into the chassis, allowing the operator to correct ground slopes and work in complete safety
- ✓ Movement: the boom can be shifted sideways by the operator so that the load can be positioned with maximum precision, comfort and time-savings





Frame levelling



- Lighter but stronger booms: robotised welding on the neutral axis, area with less strain
- Extension mechanism, protected inside the boom
- Unique frame levelling and side shift: with a patented system
- P120.10 EE: standard Flow Sharing



14 | 15 HYDRAULIC

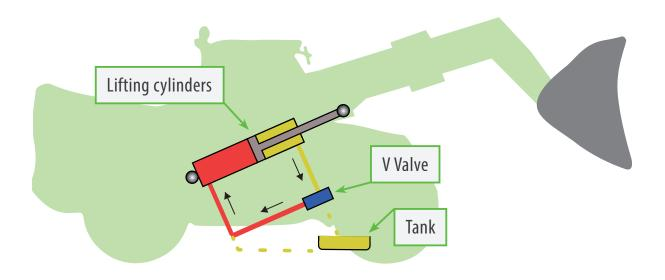
# Winning hydraulics Practical and efficient systems

#### → REGENERATIVE SYSTEM

To improve productivity for the P120.10 EE, Merlo has adopted the regenerative system, designed to increase the boom's angular speed while handling loads. The system makes it possible to automatically increase the speed by 36% compared to similar systems without the regenerative function.

#### **HOW IT WORKS**

The boom lifting system is fitted with two dual effect cylinders, one of which is equipped with the regenerative system. The oil coming from the pump enters the cylinder's expansion chamber (in red in the diagram below), and since it is dual effect the oil in the opposite chamber is placed back into the pressure chamber (in yellow in the below diagram) instead of being discharged, being added to the oil from the pump, speeding up the filling of the cylinder and, as a result, the angular speed of the boom.





Regenerating system

+36%

angular speed of the boom when rising

- Standard **Load Sensing** pump: 104 litres/min (P60.10 EE and P72.10 EE) 115 litres/min (P120.10 EE)
- P120.10 EE: Flow Sharing
   Allows three boom movements
   at the same time.

   Increased productivity
- P120.10 EE: the regenerative system allows a 36% increase in the angular speed of the boom



16 | 17 AXLES & BRAKES

# Axles and brakes, effective and efficient Added value for tangible benefits

Our heavy duty telehandlers are fitted with ideal axles uncompromisingly designed and built in-house.

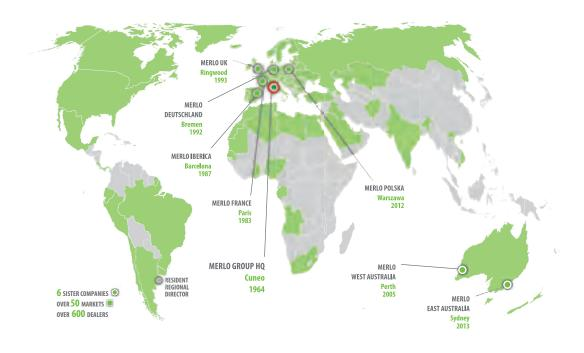
The main body is in welded steel and the reducers are epicyclic.

This type of axle has proven to be a winner for its sturdiness, reliability and duration. It ensures a minimum turning radius of 3950 mm and a significant ground clearance of 485 mm (at the centre of the axle with 18-19.5 tyres). They come with 4 dry brakes and the parking brake engagement system that automatically activates when the engine is turned off. They have been designed by Merlo engineers to be integrated into the «TT» chassis with levelling and side shift, a winning combination that only Merlo can offer. The axles adopted for the P120.10 EE are specific and structurally suited to support heavy loads in line with the heavy duty class.





- Axles conceived, designed and built by Merlo (P60.10 EE and P72.10 EE)
- 485 mm ground clearance best value in the category (P60.10 EE and P72.10 EE)
- Three steering modes
- **Dry brakes** to reduce friction and consumption
- Automatic parking brake engagement system when engine switched off



## CFRM TRAINING CENTRE

The Merlo Training and Research Centre (CFRM) has made safety training and instruction in the use of the machine its mission. The CFRM provides training courses for operators of person-carrying overhead platfor ms, forklift trucks, telehandlers, cranes, earthmoving machinery, agricultural and forestry tractors, snow ploughs and urban cleaning vehicles.

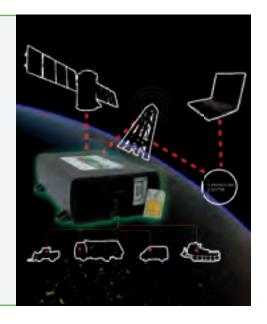


### Countries where Merlo is a market leader



#### MOVIMATICA MERLO INFOMOBILITY

This is the GPS radiolocation, anti-theft and vehicle diagnostics system from the Merlo Group. It can dialogue with other Web systems already used by our customers. Advantages for the dealer: diagnostics, remote assistance. Advantages for the user: anti-theft device, operating time slots, working areas, aintenance management.



18 | 19 A WORLD OF ITS OWN

# THE MERLO WORLD

## In a globalised world, the customer always comes first!

From excellent products to excellent service. In 2008, Merlo has adapted its production process to meet the needs of the ISO 9001 quality control system. The process is perfected and improved continuously.

At the same time, the foundations have been laid to put the Customer first, implementing investments aimed at Services such as Financing, Training Assistance, Spare parts and Telematic Means such as remote diagnostics, thanks to the Merlo Mobility project.

Automatic spare parts warehouse	2011	2014	
Storage volume	1000 m <sup>3</sup>	10.000 m <sup>3</sup>	
Filling	100%	85%	
Percentage of codes managed	50%	86%	
Percentage of Lines managed	65%	94%	
Pick-up time	90"	30"	
Number of codes	8.000	17.000	

#### **NEW PARTS CENTRE**

The new spare parts warehouse covers an area of 7,000 m<sup>2</sup>, with storage capacity for of 10,000 m<sup>3</sup> for a total of 20,000 different codes. Furthermore, it can automatically manage 94% of the order lines that are processed daily, with an average withdrawal time of 30" per line.

The first fill per order line is over 99% with delivery times for urgent orders within 24 hours.





TECHNICAL INFORMATION	P60.10 EE	P72.10 EE	P120.10 EE
Total unladen mass, without forks (kg)	9800	10650	15650
Maximum capacity (kg)	6000	7200	12000
Lifting height (m)	9,5	9,5	9,8
Maximum reach (m)	5,3	5,3	5,1
Maximum operating height (m)	7,2	6	6,1
Maximum operating reach (m)	1,5	1,5	1,3
Capacity at maximum height (kg)	3000	4000	5000
Capacity at maximum reach (kg)	1500	2000	2750
Turbo motor (displacement/cylinders)	3.8/4	3.8/4	4,5/4
Tier 3 motor power (kW/HP)	Kubota 75/100	Kubota 75/100	Iveco 93/126
Maximum speed (km/h)	40	40	40
EAS hydro-pneumatic suspension	0	-	0
Fuel tank (I)	150	150	185
Hydraulic Load-Sensing pump (bar-I/min)	240/115	240/115	210/119
Flow Sharing	-	-	•
Regenerative device (+50% boom speed)	-	-	•
Hydraulic oil tank (I)	105	105	177
FOPS (ISO 3449) and ROPS (ISO 3471) cab	•	•	•
Electronic joystick	0	0	•
Electromechanical joystick	•	•	-
Hydrostatic transmission	•	•	•
Differential lock (Front - Rear)	0	0	•
Reverse shuttle at steering wheel:		-	•
Inching-Control pedal movement control	•	•	•
Permanent four-wheel drive	•	•	•
Four-wheel steering	•	•	•
Automatic parking brake	•	•	•
Work headlights on cab (2 A + 2 P)	-	-	-
Change of speed	2 speeds	2 speeds	2 speeds
Chassis levelling + side shift	•	•	•
Dynamic load control M CDC + display + automatic attachment recognition	0	0	0
Standard tyres	18-19.5	18-19.5	17.5-25
			● As standard. ○ On request.

ň

20 | 21 DATA AND ATTACHMENTS

# From the idea to develop multi-applicability

# Greater efficiency and productivity thanks to Merlo attachments

Merlo adopts simple and effective guidelines in the evolution of the product.

From conception to development, everything is studied, designed and created in the Group's plants. This simple "rule" also applies to attachments.

Backed by years of experience, Merlo's technicians have developed a wide range of attachments, divided by type and load capacity.

The multi-function Merlo systems, immediately operative in a multitude of different applications, are among the most advanced technology to offer efficiency, comfort and above all, safety in everyday work.











ORKS




DIGGING BLICKET



LIFTING BOOM











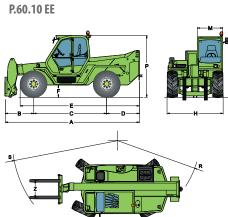




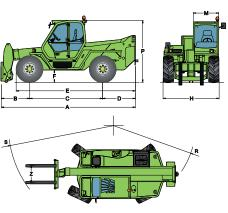
## **TECHNICAL DATA**



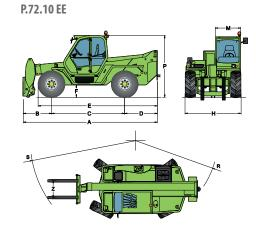




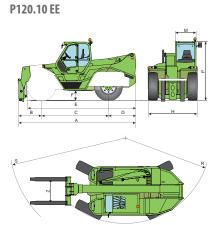
DIMENSIONS P60.10 EE				
A (mm)	5345	F (mm)	480	
B (mm)	1235	H (mm)	2240	
C (mm)	2875	M (mm)	995	
D (mm)	1300	P (mm)	2440	
E (mm)	4645	R (mm)	3950	



DIMENSIONS P72.10 EE				
A (mm)	5345	F (mm)	480	
B (mm)	1235	H (mm)	2240	
C (mm)	2875	M (mm)	995	
D (mm)	1300	P (mm)	2440	
E (mm)	4645	R (mm)	3950	

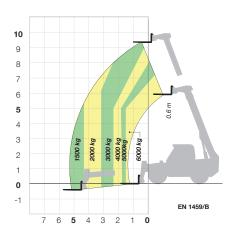


	D
480	A
2240	В
995	C
2440	D
3950	E

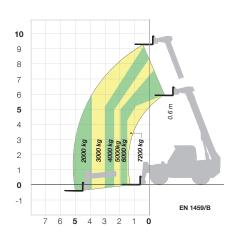


DIMENSIONS P120.10 EE				
A (mm)	5740	F (mm)	450	
B (mm)	1160	H (mm)	2400	
C (mm)	3240	M (mm)	1010	
D (mm)	1335	P (mm)	2850	
E (mm)	5235	R (mm)	4300	

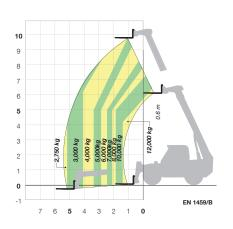
#### **P60.10 EE WITH FORKS**



#### **P72.10 EE WITH FORKS**



#### P120.10 EE WITH FORKS



## **50 YEARS OF CONSTANT COMMITMENT TO WORKING TOGETHER WITH YOU**

- 1964 Establishment of the Merlo Group
- 1966 DM and DBM: the first dumper and the first self-loading concrete mixer
- 1981 SM: the world's first telescopic handler
- 1987 Panoramic: the world's first telehandler with side engine
- 1991 Roto: the world's first telehandler with rotating turret
- 1996 Turbofarmer: the first telehandler in Europe type-approved as an agricultural tractor
- 1998 P26: the ultra-compact telehandlers
- 2000 Multifarmer: the first agricultural tractor with telescopic boom
- 2001 MM: the first forestry attachment-carrier
- 2010 Hybrid: the first diesel/electric hybrid telehandler
- 2012 Modular: a new concept of telescopic handler
- 2013 Three important awards at the Agrittechnica in Hanover:
  Hybrid 42.7: gold medal for technological innovation
  Turbofarmer II range: "machine of the year 2014"
  Multifarmer 40.9: "a milestone in agricultural machinery"
- 2015 New modular Medium Duty and Compact Turbofarmer named "machine of the year" 2015 at Sima in Paris















#### MERLO S.P.A.

Via Nazionale, 9 - 12010 S. Defendente di Cervasca - Cuneo - Italia

Tel. +39 0171 614111 - Fax +39 0171 684101

www.merlo.com - info@merlo.com